


## Oliver Mill Alkington Grange Barns Shropshire

### Contact Details:

Whitchurch  
Shropshire  
SY1 3NH  
England

£ 1,100.00 - £ 2,000.00 per week



This 18th-century barn has been tastefully converted, boasting an array of exposed beams and brick work. This is a perfect property for a gathering of family and friends

### Facilities:

- **COVID-19:**  
Advance booking essential, Capacity limit, Certified 'We're Good To Go' see details of this scheme <https://goodtogo.visitbritain.com>, COVID-19 measures in place, COVID-19 refund and cancellation policy in place, COVID-19 risk assessment completed, Deep cleaning between visitors
- **Bathroom:**  
Bath, Ensuite Bathrooms
- **Communications:**  
Broadband Internet, Mobile Network Coverage, Wifi
- **Disabled:**  
Ground Floor Bathroom, Ground Floor WC
- **Entertainment:**  
Board Games, Book Library, CD \ Music, DVD Player, Freeview, TV, Video\DVD Library
- **Heat:**  
Central Heating, Wood Burning Stove
- **Kitchen:**  
Cooker, Dishwasher, Fridge, Fridge/Freezer, Grill, Microwave, Oven, Toaster
- **Laundry:**  
Ironing Board \ Iron, Tumble Dryer, Washing Machine
- **Outside Area:**  
Barbecue, Childrens Play Area, Enclosed Garden, Outside

### Room Details:

Sleeps: 10

4 En-Suite Double Rooms

1 Twin Room

3 Bathrooms

### Features and Memberships:



Seating, Patio \ Outside Dining Area, Private Garden, Private Parking, Swimming Pool

- **Price Included:**

Electricity and Fuel, Fuel For Fires, Linen, Towels, Welcome Pack

- **Rooms:**

Dining Room, Kitchen, Living Room

- **Special:**

Cots Available, Highchairs Available

- **Standard:**

Luxury

- **Suitable For:**

Eco-Friendly, Elderly, Exclusive use multi-property, Families, Large Groups, Retreat Venue, Romantic getaways, Short Breaks

## About Whitchurch and Shropshire

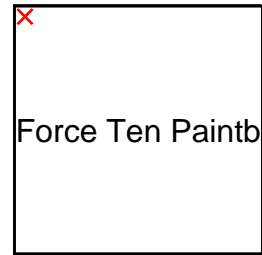
Rural Location 2 miles out of Whitchurch a Local Small Market town. Alkington Grange Barns is the ideal location for a Family Reunion, Birthday Gathering, or short break. Our Central England location is ideal for exploring Shropshire, Cheshire

Nearest Bus Stop: 1 mile in Whitchurch  
Nearest Train Station: Whitchurch 2 Miles/ Crewe Main Station 15 miles  
Nearest Motorway: M6 Junction 16 approx. 15 miles  
Nearest Airport: Manchester  
Nearest Ferry: Hollyhead

Recommended Attractions

1. Force Ten Paintballing UK

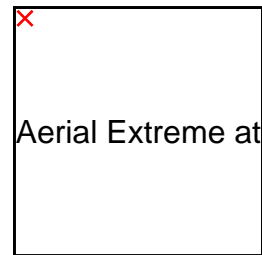
Childrens Attractions, Sports Venues, Sports Grounds, Winter Sports



Force10 is one of the UK's leading paintball providers with locations all over the UK. Chester, CH4 9AQ, Cheshire, England

2. Aerial Extreme at Trentham Estate in Staffordshire

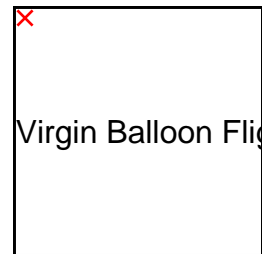
Parks Gardens and Woodlands, Childrens Attractions, Cafes Coffee Shops and Tearooms, Walking and Climbing



High Wire Adventure Course within Trentham Country Estate grounds in Staffordshire in England Trentham, ST4 8AX, Staffordshire, England

3. Virgin Balloon Flights


Tours and Trips, Guided Tours and Day Trips



Virgin Balloon Flights operate the largest fleet of hot air balloons in the UK, offering the experience of flying in a hot air balloon all over the UK Telford, TF3 3BD, Shropshire, England

4. Blue Planet Aquarium in Cheshire

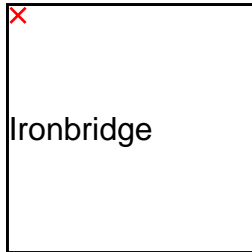
Tours and Trips, Aquariums, Childrens Attractions, Guided Tours and Day Trips



Blue planet a marine and freshwater aquarium located by the Cheshire Oaks retail and leisure complex, near Ellesmere Port in Cheshire. Inside the aquarium there are many attractions including a Aquatheatre and Aquatunnel. Blue Planet Aquarium, Ellesmere Port, CH65 9LF, Cheshire, England  
**Phone:** 0151 357 8804

5. Ironbridge

Historic Buildings and Monuments, Visitor Centres and Museums, Childrens Attractions

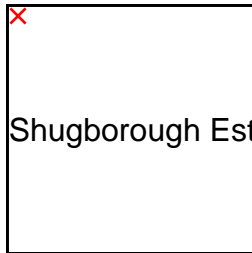


Birthplace of the Industrial Revolution

Ironbridge, TF8 7, Shropshire, England

## 6. Shugborough Estate

*Historic Buildings and Monuments, Parks Gardens and Woodlands, Cafes Coffee Shops and Tearooms*




Rare survival of a complete estate, with all major buildings including mansion house, servants' quarters, model farm and walled garden

Milford, ST17 0XB, Staffordshire, England

## 7. Gulliver's Theme Park

*Theme Parks, Golf*




We're a family-run park, and specially designed for families with children aged between 2 and 13 years of age. Our age-appropriate rides and attractions undoubtedly make Gulliver's one of the best days out for families with children.

Warrington, WA5 9YZ, Cheshire, England

**Phone:** 01925 444888

## 8. Dunham Massey

*Historic Buildings and Monuments, Parks Gardens and Woodlands, Tours and Trips, Visitor Centres and Museums, Cafes Coffee Shops and Tearooms*

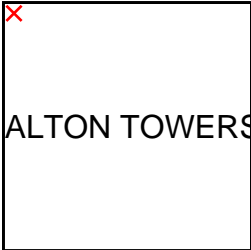


Country estate including mansion with important collections and 'below stairs' areas, impressive garden and deer park

Altrincham, WA14 4SJ, Cheshire, England

## 9. ALTON TOWERS

*Childrens Attractions, Theme Parks*




A theme park and resort located in Staffordshire, England

Alton , ST10 4DB, Staffordshire, England

10. Drayton Manor Theme Park

Theme Parks



For total family entertainment this festive season, come and experience Drayton's Magical Christmas.

Near Tamworth, B78 3TW, Staffordshire, England



More Information

For more information, you can find us under ref.nr. 92042 on LovetoEscape.com

[LovetoEscape.com/holiday-cottages/92042/oliver-mill-alkington-grange-barns-shropshire.htm](https://LovetoEscape.com/holiday-cottages/92042/oliver-mill-alkington-grange-barns-shropshire.htm)